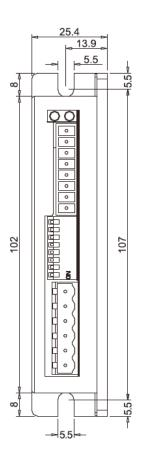



- Supply Voltage 24 ~ 50V DC
- Over Voltage Protection Above 85VDC
- Low Voltage Protection Below 15VDC
- Cooling Method (Cooling by Air)
- Operation Temperature 0° ~ +40°
- Operating Humidity 85% RH (No-Condensing or Water Drops)
- Weight 0.25Kg
- Protection Level IP20



The 2CM525 Series Stepper Driver provides improved dynamic drive performance. This series drive accepts 24~50VDC input, with up to 2.5 Amps per phase, and provides users with a step resolution of up to 25,600 steps per revolution. As an additional feature, this drive provides users with the ability to select an auto reduce current setting which helps reduce power consumption and motor heat, which improves motor lifetime. Also, the isolation inputs help minimize interference from external electrical equipment as well as improving performance.





(Units Are In mm)



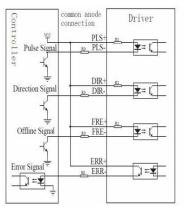
Driver

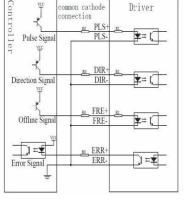
¥= I,

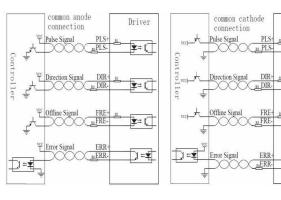
¥= [,

**¥**= [,

]=₹







General Wiring Diagram

Twisted Wiring Diagram

Micro Step Setting ( Unit: Pulse/Rev				
SW1	SW2	SW3	SW4=ON	SW4=OFF
ON	ON	ON	200	1000
OFF	ON	ON	400	2000
ON	OFF	ON	800	4000
OFF	OFF	ON	1600	5000
ON	ON	OFF	3200	8000
OFF	ON	OFF	6400	10000
ON	OFF	OFF	12800	20000
OFF	OFF	OFF	25600	NA

Current Setting (Unit: A)				
SW6	SW7	SW8	RMS	PEAK
ON	ON	ON	3.2	4.5
OFF	ON	ON	2.8	4
ON	OFF	ON	2.5	3.5
OFF	OFF	ON	2.1	3
ON	ON	OFF	1.8	2.5
OFF	ON	OFF	1.4	2
ON	OFF	OFF	1.1	1.5
OFF	OFF	OFF	0.7	1

Function	Settings	Description	
Pulse and Direction Input	SW6,SW7=ON; others OFF	Power Off the Driver and Set the Functi First.	
Dual-Pulse Input	SW7,SW8=ON; others OFF	Power On the Driver. The Indicator LED Status is RUN LED is Blinking Slowly and Error	
Disable Micro Step Dynamic Position Filter	SW5,SW6=ON; others OFF		
Enable Micro Step Position Filter	SW5,SW7=ON; others OFF	3.Power Off the Driver, Set Micro Step and Current, then Power On.	



Technical Specifications				
Supply Voltage	24VDC~50VDC			
Over-Voltage Protection	Above 85VDC			
Under-Voltage Protection	Below 15VDC			
Phase Current	1-4.5 (Unit: A)			
Micro Step	200~25600 Pulse/rev, Total 15 Different Micro Steps			
Adaptable Motor	57 Flange, 2-Phase Hybrid Stepper Motor			
Input Signal	PLS(CW), DIR(CCW), FREE signal; Input Voltage: 5-~24VDC, Input Current: 8mA@5VDC, 12mA@24VDC			
Output Signal	ERR, Open Connector Output, Maximum Current: 100mA			
Control Signal Mode	PLS+DIR; dual-pulse CW/CCW			
Automatic Half Current	The Driver Will Reduce Phase Current of the Motor by A Half in 1.5 Seconds			
Protection	Over/low Voltage Alarm, Over Current Alarm and Overheat Protection			

Technical Specifications (Environment)				
Cooling Method	Cooling by Air			
Operation Environment	Avoid the Environment with Great Amount of Metallic Powder, Oil Mist, or Erosive Gases			
Operation Humidity	85%, RH (Non-Condensing or Water Drops)			
Operation Temperature	0° C - +40° C			
Storage Temperature	-20° C-~ +70° C			
Weight (Net)	0.25Kg			
Dimensions	118x75.5x25.4 mm			
Ingress Protection	IP20			

L011346